



LUNE living colors

PURE | BALANCE | FANTASTIC | LANDSCAPE | BASIC













Discover an awning fabric of totally novel quality: **LUMERA**

This premium awning fabric, woven with **CBA**, a fiber recently developed by Sattler, is characterized by particularly brilliant colors. The intense luminosity of these colors is especially long-lasting. This results from the very smooth and dense surface of the fabric, which generates a self-cleaning effect that virtually prevents dirt from adhering.

This dirt repellence effect is even improved by Sattler's unique **TEXgard-Easy-Clean finish**. A study by the Austrian Institute for Ecology, Technics and Innovation (OeTI) shows that up to 50% less dirt adheres to LUMERA when compared to conventional awning fabrics.

Moreover, the fabric is extremely water-repellent and has a very harmonious appearance.



LUME living colors




Extraordinary color brilliance Extremely high resistance to water pressure Outstanding self-cleaning effect Harmonious high quality appearance Officially tested UV protection for your skin

The **CBA fiber** is the latest innovation of Sattler's research, a genuine HighTex product.

The name stands for **'Clean Brilliant Acrylic'** and summarizes the advantages of this special yarn, which, in comparison to conventional acrylic yarn, is completely smooth.

It produces a woven fabric with an extremely dense surface, which ultimately prevents dirt from adhering. As a result, colors shine longer and more intensively.



Comparison CBA fiber technology (above) with standard acrylic quality (below)

Comparison of conventional acrylic fibers (above) with the CBA fiber (below)

Moreover, the material offers all advantages of the existing standard in the area of outdoor fabrics, such as UV and glare protection, light and weather fastness, and water and soil repellence.

LUMERA | Fantastic

Experience our design line **FANTASTIC** with a range of new powerful color designs.

Colors and strong contrasts combined in multicolored stripes - a burst of vitality and motion.






338 606



LUMERA | Balance

Our design line **BALANCE** is characterized by designs with a harmonious sequence of colors and stripes.

Color highlights merge with a reduced base to achieve an extremely harmonious impression.



338 503



338 301




338 704



338 803



In the shade of unique landscapes





this design.

338 658



Traces of bizarre red rock formations can be found in this great pattern



Gobi

Magma emerges on the surface and leaves fertile soil. These ash-coloured, almost black structures are characteristic of our design "Vulcano".

A rocky desert at dizzying heights between the Himalayas and Karakorum influenced

UV 80

Ladakh


Vulcano

LUME Riving colors

Enjoy nature with the Landscape awning designs.

Each awning fabric represents two different tones of a color, which abstractly interpret the character of various landscapes around the world. Natural and classy designs, which ingeniously enrich the architecture of your building.

LUMERA | Landscape



Namib, the world 's oldest desert is the inspiration for our corresponding design.

Enjoy the relaxing feeling of the world's largest and deepest ocean also known as the Silent Ocean.

lumera | Landscape